

兔抗 SIAH1 多克隆抗体

- 中文名称: 兔抗 SIAH1 多克隆抗体
- 英文名称: Anti-SIAH1 rabbit polyclonal antibody
- 别 名: siah E3 ubiquitin protein ligase 1; SIAH1A
- 相关类别: 一抗
- 储 存: 冷冻 (-20℃)
- 宿 主: Rabbit
- 抗 原: SIAH1
- 反应种属: Human, Mouse, Rat
- 标记物: Unconjugate
- 克隆类型: rabbit polyclonal

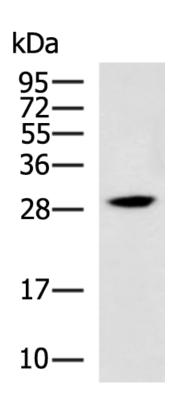
技术规格

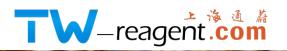
Background:	This gene encodes a protein that is a member of the seven in absentia homolog (SIAH) family. The protein i s an E3 ligase and is involved in ubiquitination and pr oteasome-mediated degradation of specific proteins. T he activity of this ubiquitin ligase has been implicated in the development of certain forms of Parkinson's dis ease, the regulation of the cellular response to hypoxi a and induction of apoptosis. Alternative splicing result s in several additional transcript variants, some encodi ng different isoforms and others that have not been f ully characterized. [provided by RefSeq, Jul 2008]
Applications:	ELISA, WB, IHC
Name of antibody:	SIAH1
Immunogen:	Fusion protein of human SIAH1



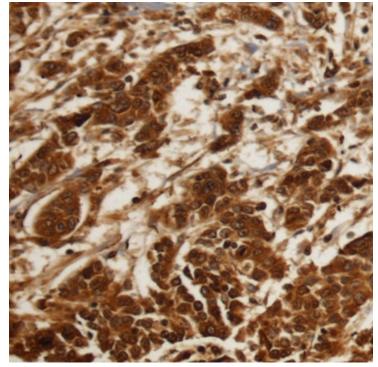


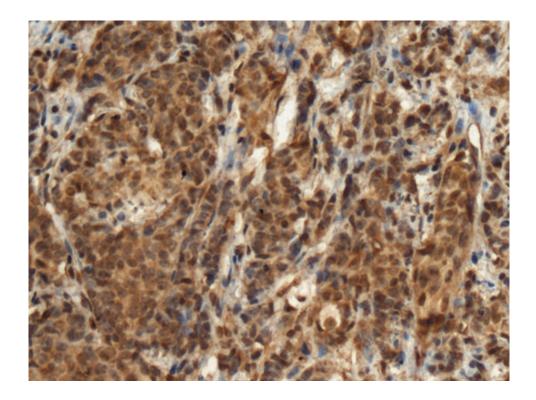
Full name:	siah E3 ubiquitin protein ligase 1
Synonyms:	SIAH1A
SwissProt:	Q8IUQ4
ELISA Recommended dilution:	5000-10000
IHC positive control:	Human colorectal cancer and Human prostate cancer
IHC Recommend dilution:	250-500
WB Predicted band size:	31 kDa
WB Positive control:	Mouse kidney tissue lysate
WB Recommended dilution:	500-2000





全国订货电话 4008-723-722







全国订货电话 4008-723-722