

兔抗 H2BC11 多克隆抗体

- 中文名称: 兔抗 H2BC11 多克隆抗体
- 英文名称: Anti-H2BC11 rabbit polyclonal antibody
- 别 名: H2B clustered histone 11; H2BJ; H2B/r; H2BFR; HIST
- 相关类别: 一抗
- 储 存: 冷冻 (-20℃)
- 宿 主: Rabbit
- 抗 原: H2BC11
- 反应种属: Human
- 标记物: Unconjugate
- 克隆类型: rabbit polyclonal

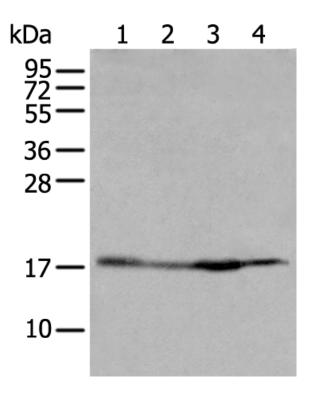
技术规格

Background:	Histones are basic nuclear proteins that are responsible f or the nucleosome structure of the chromosomal fiber i n eukaryotes. Two molecules of each of the four core hi stones (H2A, H2B, H3, and H4) form an octamer, around which approximately 146 bp of DNA is wrapped in repe ating units, called nucleosomes. The linker histone, H1, i nteracts with linker DNA between nucleosomes and func tions in the compaction of chromatin into higher order structures. This gene is intronless and encodes a replicat ion-dependent histone that is a member of the histone H2B family. Transcripts from this gene lack polyA tails b ut instead contain a palindromic termination element. Th
-------------	---



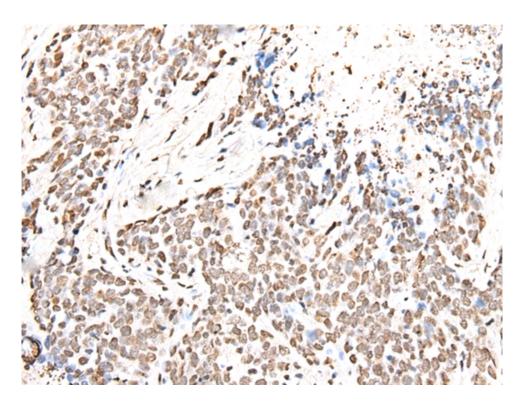
全国订货电话 4008-723-722

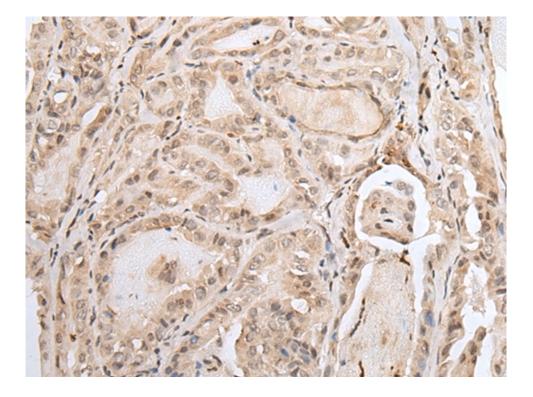
	is gene is found in the histone microcluster on chromos ome 6p21.33. [provided by RefSeq, Aug 2015]
Applications:	ELISA, IHC
Name of antibody:	H2BC11
Immunogen:	Synthetic peptide of human H2BC11
Full name:	H2B clustered histone 11
Synonyms:	H2BJ; H2B/r; H2BFR; HIST1H2BJ
SwissProt:	P06899
IHC positive control:	Human thyroid cancer and Human tonsil
IHC Recommend dilution:	25-100





全国订货电话 4008-723-722







全国订货电话 4008-723-722

